

ACCESS COLLEGE EARLY SCHOLARSHIP 2019-20 YEAR-END REPORT

Statutory Authority Neb. Rev. Stat. § 85-2106

Approved by the Commission December 3, 2020

COMMISSIONERS

Dr. Deborah A. Frison, Chair *Omaha, District 7*

Dr. John Bernthal, Vice-Chair *Lincoln, District 1*

Colleen Adam *Hastings, District 5*

Gwenn Aspen

Omaha, Member-at-Large

Tim Daniels

Omaha, Member-at-Large

Charles Garman

Omaha, Member-at-Large

Mary Lauritzen

West Point, Member-at-Large

Dr. Paul Von Behren

Fremont, District 3

W. Scott Wilson

Plattsmouth, Member-at-Large

STAFF

Dr. Michael Baumgartner *Executive Director*

Dr. Kathleen Fimple *Academic Programs Officer*

Jill Heese Research Coordinator Kadi Lukesh

Bookkeeper, Budget Coordinator & Office Manager

J. Ritchie Morrow
Financial Aid Officer

Helen Pope
Executive Assistant

Gary Timm

Chief Finance & Administrative Officer

Joe Velasquez Database Manager

Mike Wemhoff Facilities Officer

Coordinating Commission for Postsecondary Education

140 N. 8th Street, P.O. Box 95005, Lincoln, NE 68509-5005 Phone: (402) 471-2847

The Commission's reports are available online at ccpe.nebraska.gov/reports

Access College Early (ACE) Scholarship Program

Authorized by the Nebraska Legislature in 2007, the Access College Early (ACE) Scholarship Program pays tuition and mandatory fees for qualified, low-income high school students to enroll in college courses from Nebraska colleges or universities, either through dual enrollment or early enrollment agreements with these institutions. High school students may apply for funding under this program by completing the ACE Student Application, which is reviewed by the Coordinating Commission for award consideration.

To qualify for the scholarship, the student or student's family must be approved to participate in one of the federal need-based government programs listed below, have experienced an extreme hardship that affects family income, or be participating in a designated Career Education program as established by the Nebraska Department of Education.

- Free or Reduced Price Lunch Program
- Supplemental Security Income
- Temporary Assistance to Needy Families (TANF)
- Supplemental Nutrition Assistance Program (SNAP)
- Special Supplemental Assistance Program (WIC)

The objective of the ACE program is to encourage well-prepared high school students from low-income families to enroll in college courses. High school students who are awarded an ACE scholarship to complete college courses while in high school can decrease their time to graduation and consequently the cost of a degree. However, students must pay to take advantage of these college course opportunities to receive college credit that can jumpstart their college careers. For students who are economically disadvantaged, the financial constraints are great.

Research shows that high school students who take college courses while in high school remain in school and graduate at higher rates, enroll in college at increased rates, and return for their college sophomore years at higher rates. In Nebraska, public high school ACE recipients are 32 percentage points more likely to go on to college than other public high school students from low-income families.

As can be seen from the charts starting on page 7, public high school students who are ACE scholarship recipients continue on to college at a much greater rate than public high school students from low-income families that do not receive ACE scholarships. In fact, public high school ACE scholarship recipients continue on to college at a slightly higher rate than public high school students from non-low-income families.

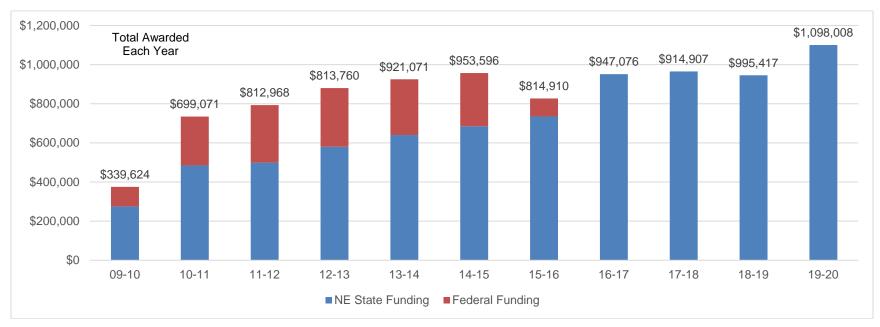
Distribution of the 2019-20 Access College Early Scholarship

The Access College Early (ACE) Scholarship pays the tuition and mandatory fees of eligible Nebraska high school students taking dual-enrollment and early-admit college courses at participating Nebraska colleges and universities¹. For 2019-20 the ACE Scholarship program was funded with \$1,100,000 General funds appropriated by the Legislature.

Nebraska colleges and universities enrolled 2,473 low-income, Nebraska high school students from 231 high schools who received 4,420 ACE Scholarships in 2019-20. The total amount awarded was \$1,098,007.82, with the average award per scholarship equaling \$248.42.

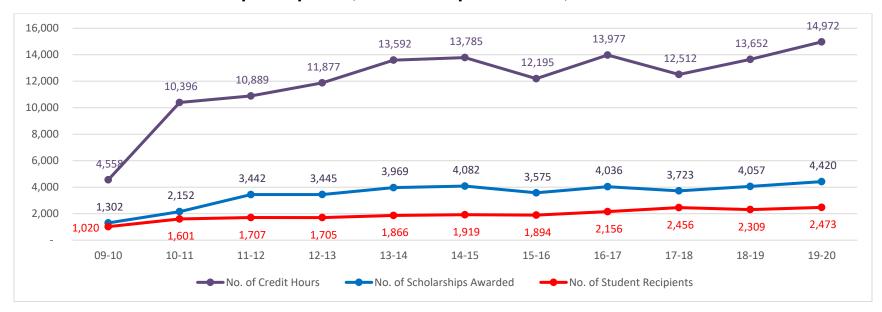
The ACE Scholarship allowed these high school students from low-income families to enroll in 14,972.5 credit hours of college course work. Seventy-six percent of the grades received by these students were a B or better. (See page 10)

Total ACE Scholarships Funding & Awarded



¹ The number of scholarships awarded to a student is limited each year based on available funding and an estimated number of students who will be applying. For 2019-20 students were limited to three scholarships for the year.

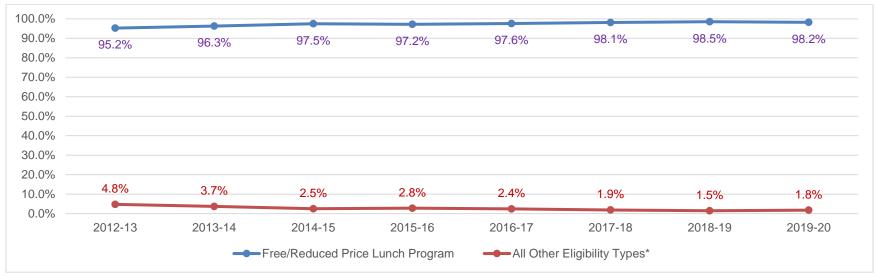
ACE Scholarship Recipients, Scholarships Awarded, and Credit Hours Taken



High School Grade Level of ACE Scholarship Recipients

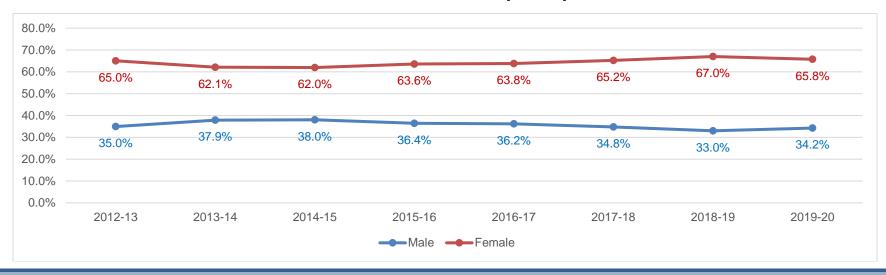


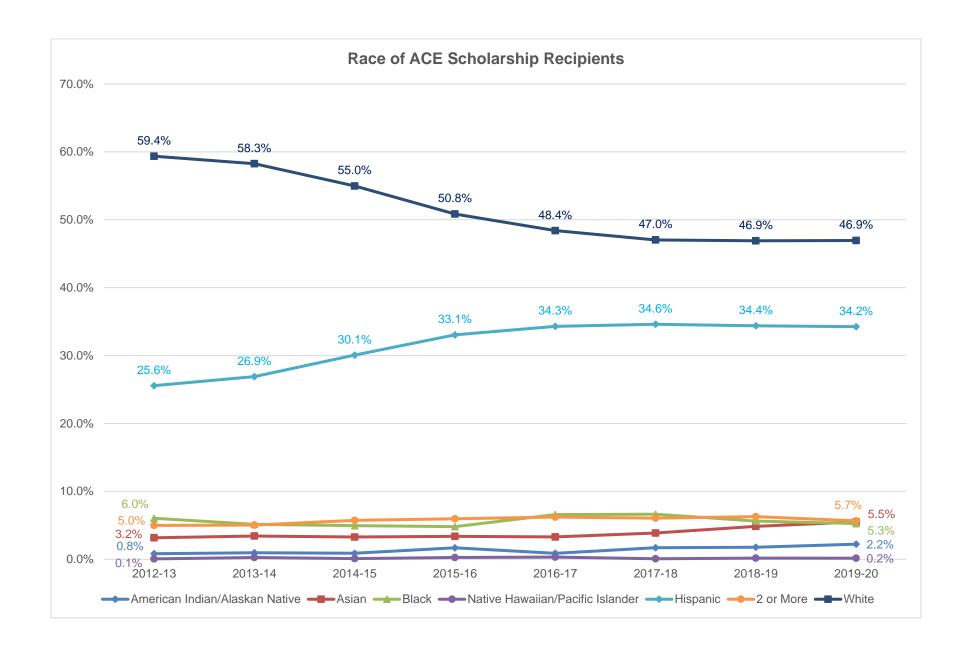
Eligibility of ACE Recipients



^{*}All Other Eligibility Types Include: CPSE – Career Program of Study; SNAP – Supplemental Nutrition Assistance Program; SSI – Supplemental Security Income; TANF – Temporary Assistance for Needy Families; WIC – Special Supplemental Nutrition Program; Other Hardship

Gender of ACE Scholarship Recipients





College Continuation Rates of ACE Scholarship Recipients

Since 2009, the Coordinating Commission has conducted research to determine how many of the high school seniors who receive ACE scholarships continue on to college compared to other low-income and non-low-income graduates of Nebraska's public high schools.

For this research, a college continuation rate is defined as the percentage of public high school graduates who were enrolled in college within one year of their high school graduation. For example, for the public high school seniors who received ACE scholarships during 2018-19, the college continuation rate is the percentage of these students who were enrolled in college any time between June 1, 2019, and May 31, 2020.

Using student records and summary reports from the Nebraska Department of Education (NDE) and enrollment records from the National Student Clearinghouse (NSC), the Commission calculates the college continuation rates by gender for the public high school seniors who were ACE scholarship recipients.

The Commission then compares the college continuation rates for the seniors who received ACE scholarships while attending public high schools to the college continuation rates for other low-income and non-low-income graduates of Nebraska's public high schools.

<u>Low-income students</u> are defined as students who are approved to receive free or reduced-price school lunches.

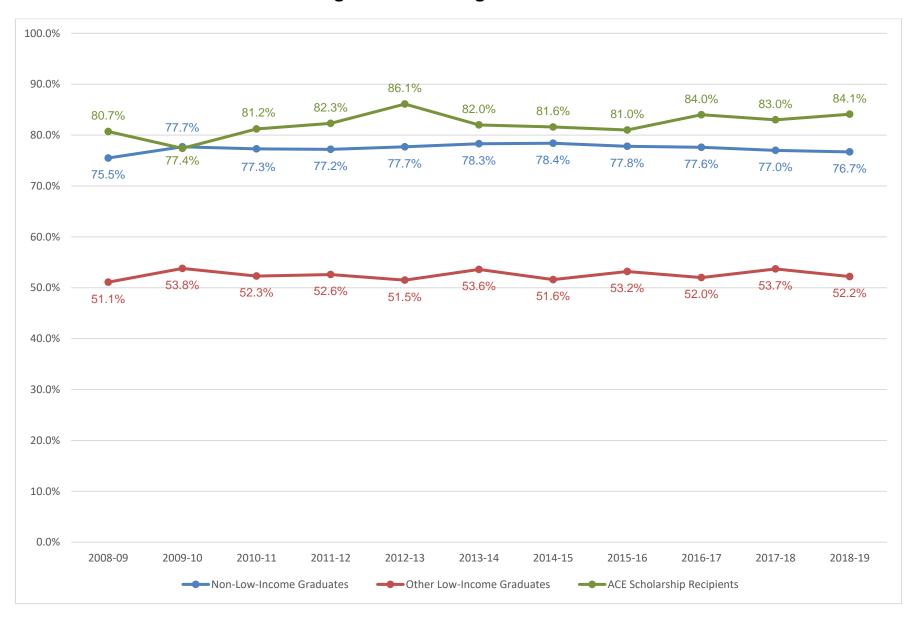
Non-low-income students are students who are not approved for free or reduced-price school lunches.1

Since the Commission relies on college enrollment records from the NSC, students who continue on to college at non-NSC-reporting institutions are classified as not continuing on to college. As a result, college continuation rates reported here are underreported to some degree.

Students who were homeschooled or attended nonpublic (private) high schools are not included in this phase of the research because the NDE does not have sufficient records for the Commission to compute college continuation rates for nonpublic high school students.

¹ Non-low-income students for this study include at least some students who live in low-income households but who did not apply for free or reduced-price school lunches. Since participation in the free or reduced-price school lunch program is the only indicant of household income in the student records maintained by the Nebraska Department of Education, low-income students in the non-low-income category cannot be identified and excluded for the purposes of analysis.

Public High School College Continuation Rate



Male Public High School College Continuation Rate



Female Public High School College Continuation Rate



| 2019-20 Access College Early Scholarship | | | | | | |
|--------------------------------------------|-------------------|--------------------|------------------------|----------------------------|--|--|
| College | Amount Awarded | Number of Students | Number of Scholarships | Average per Scholarship | | |
| Bryan College of Health (BCH) | \$1,000.00 | 5 | 5 | \$200.00 | | |
| Central Community College (CCC) | \$272,427.00 | 524 | 867 | \$314.22 | | |
| Chadron State College (CSC) | \$15,982.66 | 28 | 41 | \$389.82 | | |
| Concordia University (CU) | \$3,630.00 | 9 | 13 | \$279.23 | | |
| Little Priest Tribal College (LPTC) | \$32,438.00 | 18 | 49 | \$662.00 | | |
| Metropolitan Community College (MCC) | \$32,467.50 | 176 | 288 | \$112.29 | | |
| Midland University (MU) | \$65,250.00 | 199 | 261 | \$250.00 | | |
| Mid-Plains Community College (MPCC) | \$56,170.00 | 93 | 163 | \$344.69 | | |
| NE College of Technical Agriculture (NCTA) | \$1,620.00 | 7 | 8 | \$202.50 | | |
| Nebraska Indian Community College (NICC) | \$5,100.00 | 5 | 10 | \$510.00 | | |
| Northeast Community College (NECC) | \$106,653.00 | 382 | 679 | \$157.15 | | |
| Nebraska Wesleyan University (NWU) | \$168,245.00 | 324 | 509 | \$330.54 | | |
| Peru State College (PSC) | \$23,940.00 | 80 | 128 | \$188.50 | | |
| Southeast Community College (SCC) | \$42,687.00 | 156 | 259 | \$164.81 | | |
| University of Nebraska at Kearney (UNK) | \$8,175.00 | 29 | 35 | \$233.57 | | |
| University of Nebraska-Lincoln (UNL) | \$330.00 | 1 | 1 | \$330.00 | | |
| University of Nebraska at Omaha (UNO) | \$176,091.70 | 474 | 656 | \$268.43 | | |
| Western Nebraska Community College (WNCC) | \$62,954.71 | 185 | 319 | \$197.35 | | |
| Wayne State College (WSC) | \$22,846.25 | 105 | 129 | \$177.10 | | |

NOTE: Tuition and fee charges are set by each institution, so Average per Scholarship varies by institution.

NOTE 2: Student numbers on the above and following charts do not total 2,473 due to students taking classes at multiple institutions.

NOTE 3: Data related to colleges where the number of students in the above chart equaled five or less were masked in the Grades Earned per Course chart, the Gender Race/Ethnicity chart, and the Grade & Eligibility chart on the following pages.

2019-20 Access College Early Scholarship Grades Earned per Course

| College | A+ | Α | A- | B+ | В | B- | C+ | С | C- | D+ | D | D- | F | W | IP** | Hours^ |
|------------------|-----|-----|----|----|-----|----|----|----|----|----|----|----|----|----|------|---------|
| BCH [®] | | | | | | | | | | | | | | | | |
| CCC | 38 | 387 | | 59 | 195 | | 38 | 69 | | 13 | 19 | | 30 | 19 | | 2,596 |
| CSC | 22 | | | | 9 | | | 3 | | | | | 5 | 2 | | 125 |
| CU | 1 | 4 | 1 | | 4 | | | 2 | | | | | | 1 | | 41 |
| LPTC | | 3 | | | 13 | | | 19 | | | 7 | | 7 | | | 147 |
| MCC | | 127 | | | 93 | | | 35 | | | 8 | | 11 | 13 | 1 | 1,405 |
| MU | | 113 | 2 | | 99 | | | 30 | | | 14 | | 1 | 2 | | 792 |
| MPCC | 23 | 70 | | 25 | 20 | | 5 | 7 | | 1 | 3 | | 4 | 4 | 1 | 509 |
| NCTA | | 1 | | 1 | 2 | 2 | | | | | 1 | | 1 | | | 24 |
| NICC | | 3 | 2 | | 1 | 1 | | 1 | | | | | 2 | | | 30 |
| NECC | 103 | 228 | | 84 | 114 | | 33 | 47 | | 8 | 9 | | 24 | 24 | 5 | 2,074 |
| NWU | 45 | 169 | 55 | 36 | 79 | 20 | 26 | 25 | 10 | 3 | 18 | 2 | 12 | 9 | | 1,771 |
| PSC | | 70 | | 13 | 29 | | 3 | 3 | | 1 | 2 | | 6 | | | 399 |
| SCC | 34 | 53 | | 49 | 42 | | 25 | 20 | | 6 | 1 | | 16 | 13 | | 776 |
| UNK | 3 | 24 | 1 | 1 | 2 | 1 | 1 | 1 | | | | | | | | 108 |
| UNL [®] | | | | | | | | | | | | | | | | |
| UNO | 28 | 199 | 49 | 47 | 198 | 16 | 24 | 64 | 5 | 1 | 10 | 1 | 3 | 11 | | 2,114 |
| WNCC | 24 | 68 | 38 | 19 | 48 | 22 | 20 | 26 | 7 | 7 | 10 | 3 | 16 | 11 | | 1,040.5 |
| WSC | | 62 | 9 | 10 | 13 | 9 | 5 | 12 | 1 | | 1 | 1 | 5 | 1 | | 467 |

^{**} Course work in progress
^ Total number of credit hours paid for by the scholarship
@ Data masked due to low numbers

2019-20 Access College Early Scholarship Gender & Race

| College | Female | Male | American Indian/Alaskan Native | Asian | Black | Native Hawaiian/Pacific Islander | Hispanic | 2 or More | White |
|------------------|--------|------|--------------------------------------|-------|-------|----------------------------------------|----------|--------------|-------|
| BCH [@] | | | | | | | | | |
| CCC | 311 | 213 | 4 | 5 | 9 | 2 | 219 | 29 | 256 |
| CSC | 21 | 7 | 2 | 1 | 1 | 3 | | 3 | 18 |
| CU | 4 | 5 | | | | | 1 | 2 | 6 |
| LPTC | 11 | 7 | 17 | | 1 | | | | |
| MCC | 117 | 59 | 2 | 15 | 13 | | 53 | 11 | 82 |
| MU | 151 | 48 | 1 | 24 | 14 | | 135 | 7 | 18 |
| MPCC | 69 | 24 | | | 1 | | 6 | 1 | 85 |
| NCTA | 3 | 4 | | | | | | | 7 |
| NICC | 3 | 2 | 5 | | | | | | |
| NECC | 246 | 140 | 9 | 1 | 10 | | 86 | 22 | 258 |
| NWU | 202 | 122 | 3 | 31 | 18 | | 73 | 24 | 175 |
| PSC | 45 | 35 | 1 | 4 | 1 | | 16 | 2 | 56 |
| SCC | 110 | 46 | | 5 | 3 | 2 | 23 | 7 | 116 |
| UNK | 20 | 9 | | | 1 | | 17 | 3 | 8 |
| UNL@ | | | | | | | | | |
| UNO | 356 | 118 | 2 | 65 | 64 | | 243 | 30 | 70 |
| WNCC | 117 | 68 | 6 | 2 | 2 | | 63 | 7 | 105 |
| WSC | 60 | 45 | 6 | 4 | 4 | | 45 | 7 | 39 |

[@] Data masked due to low numbers

2019-20 Access College Early Scholarship Grade & Eligibility* Criteria

| | Grade & Eligibility Criteria | | | | | | | 1 | | | |
|------------------|------------------------------|------------------|------------------|------------------|------|-----|----------------|------|-----|------|-----|
| College | 9 th | 10 th | 11 th | 12 th | CPSE | F/R | Other Hardship | SNAP | SSI | TANF | WIC |
| BCH [@] | | | | | | | | | | | |
| CCC | | 19 | 190 | 315 | | 517 | 2 | 5 | | | |
| CSC | | 1 | 15 | 12 | | 28 | | | | | |
| CU | | 2 | 2 | 5 | | 7 | 2 | | | | |
| LPTC | | | 9 | 9 | | 18 | | | | | |
| MCC | 1 | 10 | 64 | 107 | | 171 | 1 | 3 | 1 | | |
| MU | | 7 | 181 | 11 | | 197 | 1 | 1 | | | |
| MPCC | | 4 | 31 | 58 | | 91 | 1 | 1 | | | |
| NCTA | | | 3 | 4 | | 7 | | | | | |
| NICC | 1 | | 1 | 3 | | 5 | | | | | |
| NECC | | 8 | 122 | 256 | | 375 | 5 | 4 | 1 | | 1 |
| NWU | | 4 | 147 | 173 | | 319 | | 5 | | | |
| PSC | | 1 | 24 | 55 | | 80 | | | | | |
| SCC | | 3 | 55 | 98 | | 152 | 3 | 1 | | | |
| UNK | | | 16 | 13 | | 29 | | | | | |
| UNL [®] | | | | | | | | | | | |
| UNO | 4 | 115 | 114 | 241 | | 465 | 6 | 3 | | | |
| WNCC | | 2 | 51 | 132 | | 184 | | | 1 | | |
| WSC | | 6 | 42 | 57 | | 105 | | | | | |

^{*}CPSE – Career Program of Study; F/R – Free or Reduced Price Lunch Program; SNAP – Supplemental Nutrition Assistance Program; SSI – Supplemental Security Income; TANF – Temporary Assistance for Needy Families; WIC – Special Supplemental Nutrition Program

[@] Data masked due to low numbers

Access College Early 2019-20 Number of Scholarships Awarded by High School

College (number of high schools)

High School (number of students, number of scholarships)

| Bryan College of Health (5): | Elm Creek (5, 10) |
|----------------------------------------|----------------------------------|
| Crete (1, 1) | Elwood (1, 1) |
| Howells-Dodge (1, 1) | Fullerton (13, 23) |
| Leigh (1, 1) | Gibbon (3, 3) |
| Nebraska Ćity (1, 1) | Gothenburg (1, 1) |
| Norris (1, 1) | Grand Island (162, 280) |
| · · · / | Hampton (2, 1) |
| Central Community College (63): | Harvard (6, 7) |
| Adams Central (Hastings) (2, 4) | Hastings, (29, 40) |
| Amherst (3, 9) | High Plains (Polk) (1, 2) |
| Arapahoe (5, 9) | Holdrege (8, 9) |
| Arcadia (2, 5) | Home (1, 3) |
| Aurora (12, 13) | Humphrey (1, 3) |
| Blue Hill (11, 15) | Kearney (8, 9) |
| Cambridge (3, 7) | Lakeview (Columbus) (3, 6) |
| Central Catholic (Grand Island) (2, 2) | Lawrence-Nelson (13, 29) |
| Central City (10, 12) | Leigh (4, 9) |
| Central Valley (Greeley) (3, 3) | Lexington (51, 67) |
| Centura (2, 5) | Litchfield (2, 5) |
| Clarkson (3, 7) | Loup City (3, 5) |
| Columbus (39, 64) | Madison (9, 9) |
| Cozad (3, 4) | Northwest (Grand Island) (8, 18) |
| Cross Co (Stromsburg) (1, 1) | Ord (9, 17) |
| Deshler (1, 1) | Osceola (4, 11) |
| Doniphan-Trumbull (4, 7) | Palmer (8, 18) |
| East Butler (Brainard) (1, 2) | Pleasanton (1, 1) |
| Elba (2, 2) | Ravenna (2, 5) |
| Elgin (1, 1) | Red Cloud (2, 3) |

| Central Community College (cont.) Riverside (Cedar Rapids) (2, 2) Sandy Creek (Fairfield) (9, 17) Schuyler (1, 2) Scotus Central (Columbus) (5, 6) S-E-M (Sumner) (2, 4) Shelby-Rising City (3, 7) Shelton (4, 7) Silver Lake (Roseland) (1, 1) Spalding Academy (6, 14) St Cecilia (Hastings) (1, 1) St Paul (2, 4) Sutton (4, 5) Verdigre (1, 1) Wheeler Central (Bartlett) (3, 3) Wood River (10, 24) | Blair (1, 2) DC West (Valley) (5, 11) Fort Calhoun (5, 7) Fremont (48, 74) Gretna (19, 42) Home School (2, 4) Logan View (Hooper) (2, 3) Millard North (Omaha) (3, 5) Millard South (Omaha) (5, 15) Millard West (Omaha) (4, 8) Omaha Benson (16, 16) Omaha Bryan (4, 4) Omaha Burke (4, 6) Omaha Central (10, 10) Omaha Northwest (2, 2) Omaha South (16, 17) Papillion-LaVista (14, 33) |
|----------------------------------------------------------------------------------------------------------------------------------------------------------------------------------------------------------------------------------------------------------------------------------------------------------------------------------------------------------------------------------------------------------|-------------------------------------------------------------------------------------------------------------------------------------------------------------------------------------------------------------------------------------------------------------------------------------------------------------------------------------------------------------------------------------------|
| Chadron State College (4): | Papillion-LaVista South (7, 16) |
| Chadron (19, 32) Scottsbluff (6, 6) | Platteview (1, 1) |
| SEM (Sumner) (1, 1) | Ralston (2, 4) |
| Sidney (2, 2) | Midland University (8): |
| 5.5 5, (=, =, | Fremont (1, 1) |
| Concordia (3): | Mercy (Omaha) (1, 1) |
| Blue Hill (1, 1) | Omaha Benson (23, 23) |
| Home School (6, 10) | Omaha Bryan (44, 44) |
| Seward (2, 2) | Omaha Burke (12, 20) |
| Little Driest Tribel College (4) | Omaha Central (10, 12) |
| Little Priest Tribal College (1) Winnebago (18, 49) | Omaha North (17, 17) Omaha South (91, 143) |
| Metropolitan Community College (22): | Mid-Plains Community College (25): |
| Alma (4, 4) | Anselmo-Merna (2, 4) |
| Arlington (2, 4) | Arcadia (2, 2) |

| Mid-Plains Community College (cont.) | Nebraska Indian Community College (1 |
|------------------------------------------------|--------------------------------------|
| Brady (3, 6) | Santee (5, 10) |
| Broken Bow (6, 13) | |
| Callaway (2, 3) | Nebraska Wesleyan (40): |
| Chase Co (Imperial) (3, 5) | Alma (5, 5) |
| Dundy Co (Benkelman) (4, 6) | Aurora (9, 9) |
| Eustis-Farnam (1, 1) | Bancroft-Rosalie (1, 1) |
| Hayes Center (1, 1) | Bishop Neumann (Wahoo) (1, 1) |
| Hershey (1, 2) | Blair (1, 2) |
| Hitchcock Co (Trenton) (2, 3) | Bridgeport (23, 23) |
| Keya Paha Co (Springview) (8, 13) | Central Valley (Greeley) (4, 8) |
| Maxwell (4, 6) | Columbus (5, 5) |
| McCook (2, 5) | Elkhorn (Omaha) (2, 3) |
| Medicine Valley (Curtis) (1, 1) | Elkhorn South (Omaha) (1, 2) |
| Mullen (3, 3) | Franklin (5, 12) |
| North Platte (21, 42) | Gordon-Rushville (15, 15) |
| Ogallala (3, 6) | Hastings (12, 27) |
| Paxton (3, 4) | Lexington (28, 51) |
| Perkins Co (Grant) (3, 3) | Lincoln East (3, 3) |
| Sandhills (Dunning) (2, 4) | Lincoln High (5, 7) |
| Sargent (6, 13) | Lincoln North Star (83, 162) |
| Southwest (Bartley) (1, 3) | Lincoln Northeast (13, 20) |
| Stapleton (4, 5) | Lincoln Southeast (9, 16) |
| Sutherland (2, 4) | Lincoln Southwest (2, 2) |
| Thedford (3, 5) | Marian (Omaha) (3, 6) |
| | Norfolk (5, 5) |
| Nebraska College of Technical Agriculture (6): | Norris (9, 16) |
| Arcadia (1, 1) | Northeast (Lyons) (4, 6) |
| Elwood (1, 1) | Oakland-Craig (1, 1) |
| Medicine Valley (Curtis) (1, 2) | Ord (5, 5) |
| Palmer (1, 1) | Overton (1, 1) |
| Sargent (1, 1) | Papillion-LaVista South (2, 4) |
| York (2, 2) | Platteview (2, 3) |
| | Riverside (Cedar Rapids) (5, 9) |

| Nebraska Wesleyan University (cont.) | Keya Paha Co (Springview) (4, 4 |
|------------------------------------------|---------------------------------|
| Roncalli (Omaha) (1, 2) | Laurel-Concord-Coleridge (6, 6) |
| SEM (Sumner) (1, 1) | Madison (9, 20) |
| Sidney (7, 10) | Neligh-Oakdale (6, 9) |
| South Sioux (21, 22) | Newman Grove (4, 4) |
| Southern Valley (Oxford) (7, 10) | Niobrara (5, 7) |
| St Cecilia (Hastings) (1, 1) | Norfolk (58, 96) |
| Stuart (10, 14) | Northeast (Lyons) (2, 5) |
| Wayne (3, 5) | Oakland-Craig (9, 17) |
| West Point-Beemer (7, 13) | O'Neill (6, 12) |
| Westside (Omaha) (1, 1) | Orchard (5, 7) |
| | Pender (1, 2) |
| Northeast Community College (51): | Pierce (6, 12) |
| Ainsworth (3, 9) | Plainview (4, 10) |
| Bancroft-Rosalie (6, 15) | Ponca (1, 2) |
| Battle Creek (5, 13) | Randolph (2, 3) |
| Bloomfield (4, 8) | Rock Co (Bassett) (8, 16) |
| Boone Central (Albion) (4, 5) | South Sioux (60, 69) |
| Boyd Co (Spencer) (8, 24) | Stanton (4, 6) |
| Burwell (13, 22) | Stuart (9, 16) |
| Cedar Cath (Hartington) (4, 6) | Tekamah-Herman (9, 20) |
| Central City (2, 3) | Verdigre (3, 4) |
| Chambers (4, 10) | Wakefield (8, 13) |
| Clearwater (2, 4) | Wausa (5, 7) |
| Creighton (12, 28) | Wayne (2, 2) |
| Deshler (1, 1) | West Holt (8, 17) |
| Elgin (4, 6) | West Point-Beemer (23, 49) |
| Elkhorn Valley (Tilden) (4, 4) | Winside (2, 3) |
| Ewing (6, 14) | Wisner-Pilger (7, 14) |
| Guardian Angels Cath (West Point) (2, 3) | Wynot (12, 29) |
| Hartington-Newcastle (6, 11) | |
| Home (2, 5) | Peru State College (20): |
| Homer (3, 4) | Arcadia (3, 4) |
| Howells-Dodge (3, 3) | Aurora (1, 1) |

| Peru State College (cont.) | Lincoln High (2, 4) |
|-----------------------------------|----------------------------------------|
| Beatrice (11, 20) | Lincoln North Star (5, 21) |
| Bruning-Davenport (2, 3) | Lincoln Northeast (4, 9) |
| Centennial (Utica) (1, 3) | Lincoln Southeast (7, 6) |
| Crete (1, 1) | Lincoln Southwest (1, 6) |
| Cross Co (Stromsburg) (2, 5) | Malcolm (2, 3) |
| Filmore Central (Geneva) (1, 2) | Mead (2, 7) |
| HTRS (Humboldt) (10, 20) | Meridian (Daykin) (, 2) |
| Johnson Co (Tecumseh) (7, 7) | Milford (2, 6) |
| McCool Junction (1, 2) | Norris (Firth) (6, 8) |
| Meridian (Daykin) (3, 3) | Parkview Christian (Lincoln) (, 3) |
| Nebraska City (2, 2) | Pawnee City (7, 9) |
| North Bend (1, 3) | Pius X (Lincoln) (1, 2) |
| Orchard (2, 2) | Plattsmouth (, 3) |
| Riverside (Cedar Rapids) (1, 1) | Raymond Central (1, 3) |
| Scribner-Snyder (4, 8) | Seward (1, 1) |
| Tri County (Dewitt) (3, 6) | Southern (Wymore) (4, 11) |
| Wausa (2, 3) | Wahoo (5, 6) |
| York (22, 31) | Waverly (3, 2) |
| | Weeping Water (, 2) |
| Southeast Community College (37): | Wilber-Clatonia (, 4) |
| Ashland-Greenwood (, 3) | Wynot (2, 3) |
| Beatrice (13, 19) | York (41, 23) |
| Crete (1, 9) | Yutan (5, 18) |
| Deshler (3, 2) | |
| Fairbury (3, 3) | University of Nebraska at Kearney (8): |
| Falls City (14, 30) | Central City (2, 3) |
| Friend (, 4) | Elwood (2, 3) |
| Heartland (Henderson) (, 4) | Gibbon (2, 3) |
| Home School (3, 4) | Grand Island (1, 1) |
| HTRS (Humboldt) (4, 9) | Holdrege (1, 1) |
| Johnson-Brock (, 6) | Kearney (1, 3) |
| Lincoln Christian (1, 1) | Kearney Catholic (1, 2) |
| Lincoln East (, 3) | Lexington (19, 19) |
| Lincoln East (, 3) | Lexington (19, 19) |

| University of Nebraska – Lincoln (1): | Fullerton (13, 17) |
|---------------------------------------|------------------------------------------|
| Northwest (Grand Island) (1, 1) | Grand Island (10, 13) |
| | Harvard (4, 4) |
| University of Nebraska at Omaha (27): | Howells-Dodge (2, 2) |
| Bellevue East (2, 2) | Laurel-Concord-Coleridge (1, 1) |
| Bellevue West (7, 18) | Neligh-Oakdale (1, 2) |
| Bennington (1, 1) | Niobrara (3, 5) |
| Crete (2, 2) | Norfolk (2, 5) |
| Elkhorn (Omaha) (4, 5) | Osmond (1, 3) |
| Home (1, 2) | Plainview (1, 1) |
| Marian (Omaha) (3, 3) | Riverside (Cedar Rapids) (1, 1) |
| Mercy (Omaha) (1, 1) | South Sioux (48, 54) |
| Millard South (Omaha) (1, 1) | St Edward (1, 1) |
| Millard West (Omaha) (1, 2) | Twin River (Genoa) (1, 2) |
| Omaha Benson (71, 77) | Wausa (1, 1) |
| Omaha Bryan (62, 83) | Wayne (3, 3) |
| Omaha Burke (32, 68) | West Point-Beemer (5, 6) |
| Omaha Central (44, 69) | |
| Omaha North (27, 42) | Western Nebraska Community College (14): |
| Omaha Northwest (24, 33) | Alliance (5, 11) |
| Omaha South (170, 218) | Bayard (4, 6) |
| Papillion-La Vista (1, 1) | Bridgeport (33, 64) |
| Papillion-La Vista South (4, 8) | Chadron (6, 7) |
| Platteview (1, 2) | Crawford (2, 3) |
| Plattsmouth (1, 1) | Garden County (Oshkosh) (3, 7) |
| Ralston (3, 6) | Gordon-Rushville (28, 39) |
| Roncalli (Omaha) (1, 1) | Hyannis (2, 4) |
| Skutt (Omaha) (1, 2) | Leyton (1, 3) |
| Westside (Omaha) (8, 8) | Minatare (4, 6) |
| | Mitchell (5, 8) |
| Wayne State College (20): | Morrill (7, 11) |
| Aurora (3, 3) | Scottsbluff (81, 146) |
| Bancroft-Rosalie (3, 6) | Sidney (4, 4) |
| Boone Central (Albion) (1, 1) | |

Access College Early 2019-20 Courses Taken by Scholarship Recipients

Music (4)

College (number of different subject areas)
Subject Area (number of scholarships)

Bryan College of Health (1): Psychology (36) Sociology (7) Health (5) Spanish (1) **Central Community College (30):** Speech (138) Accounting (2) Theatre (2) Agriculture Sciences (12) Welding Tech (10) Adv Mfg Design Tech (17) Auto Body (67) **Chadron State College (8):** Biological Sciences (42) Education (3) Business Admin (4) English (5) Business Tech (1) Finance (6) Chemistry (3) History (4) Construction Tech (9) Mathematics (13) Drafting & Design Tech (17) Marketing (2) Economics (5) Physical Education (5) Psychology (3) Education (2) English (176) Entrepreneurship (2) Concordia (1) History (57) Chemistry (2) Health Occupations (74) English (4) Information Tech (19) Spanish (7) Mathematics (99) **Little Priest Tribal College (9)** Media Arts (5) Music (18) Education (1) Nutrition (6) English (12) Physical Education (16) History (4) Math (3) Physical Science (2)

Political Science (18)

Native Am Studies (1) Welding (4) Political Science (13) Psychology (10) Midland University (4): Sociology (1) Chemistry (9) English (108) **Metropolitan Community College (28):** Earth Science (6) Accounting (2) History (138) Auto Collision Tech (3) Biology (10) Mid-Plains Community College (19): Business Admin (6) Accounting (2) Civil Engineering Tech (2) Art (4) Criminal Justice (12) Biology (9) Design/Media Arts (3) Business Admin (5) Early Childhood (13) Chemistry (3) Economics (7) **Emergency Med Services (1) Emergency Medical Services (5)** English (58) English (37) History (12) Entrepreneurship (1) Information Tech (1) Mathematics (35) Finance (29) Fire Science Tech (3) Nursing Asst (3) Office Tech (6) Geography (9) Health Info Mngt Systems (17) Physical Science (2) Political Science (5) History (9) Health (17) Psychology (13) Human Resources (5) Sociology (1) Industrial/Commercial Trade (3) Speech (3) Information Tech (18) Mathematics (34) **Nebraska College of Technical Agriculture (3):** Photography (1) Agronomy (2) Animal Science (5) Psychology (3) Sociology (20) Economics (1) Spanish (1) Speech (12)

Video/Audio Communication (2)

Little Priest Tribal College (cont.)

Nebraska Indian Community College (7) Business (15) Business Admin (2) Criminal Justice (4) Early Childhood Ed (1) Drafting (4) Education (1) Early Childhood (3) Economics (13) English (3) History (1) English (13) Health, Physical Ed & Rec (1) Geography (1) Native Am Studies (1) Graphic Design (3) History (27) Nebraska Wesleyan (16): Health Education (30) Health/Physical Ed/Rec (33) Accounting (4) Art History (2) Home Economics (2) Art (3) Horticulture/Golf Course Mngt (2) Biology (20) Human Services (2) Business Admin (3) Information Tech (7) Chemistry (12) Mathematics (118) Chemistry Lab (12) Music (3) Communication Studies (23) Nurse Aide (51) Economics (14) Paramedic (3) Political Science (17) English (220) French (5) Psychology (68) German (3) Sociology (11) Spanish (13) History (110) Mathematics (53) Speech (61) Physics (9) Utility Line (1) Political Science (3) Welding (13) Spanish (13) Peru State College (10): **Northeast Community College (31):** Biological Science (11) Accounting (18) Chemistry (3) Agriculture (11) English (55) Automotive Tech (5) History (8) Biology (27) Mathematics (8) **Building Construction (13)** Political Science (13)

| Peru State College (cont.) | History (1) |
|----------------------------------------|---------------------------------------|
| Psychology (17) | Spanish (19) |
| Sociology (4) | Speech (1) |
| Speech (8) | Teachers Education (1) |
| Southeast Community College (23): | University of Nebraska – Lincoln (1): |
| Agriculture (9) | Art History (1) |
| Bioscience (10) | |
| Business Admin (8) | University of Nebraska at Omaha (26) |
| Criminal Justice (12) | Anthropology (1) |
| Design & Drafting (1) | Art/Art History (7) |
| Early Childhood Ed (4) | Biology (29) |
| Economics (4) | Biomechanics (1) |
| Education (16) | Communication Studies (5) |
| English (43) | Computer Science/IST (7) |
| Food Service/Hospitality (13) | Criminal Justice (2) |
| History (10) | Cybersecurity (1) |
| Health (15) | Economics (2) |
| Information Tech (6) | English (118) |
| Mathematics (49) | French (2) |
| Medical Assisting (8) | Geography (109) |
| Medical Lab (1) | German (1) |
| Political Science (5) | History (29) |
| Precision Machining & Auto Tech (1) | Information Science & Tech (28) |
| Psychology (19) | Mathematics (37) |
| Sociology (6) | Music (6) |
| Speech (17) | Philosophy (1) |
| Welding (2) | Physics (22) |
| | Political Science (112) |
| University of Nebraska at Kearney (8): | Psychology (18) |
| Art (1) | Religion (8) |
| Biology (3) | Sociology (4) |
| Cyber Systems (1) | Spanish (78) |
| English (8) | Teacher Ed (27) |

University of Nebraska at Omaha (cont.) Writer's Workshop (1)

Wayne State College (16):

Art (1) Biology (1)

Business Admin (2)

Computer Info Systems (3) Communication Arts (2)

Drafting & Design (1)

Education (25)

English (7)

Family & Consumer Science (1)

Human Services (1) Mathematics (61)

Music (1)

Political Science (3)

Psychology (15)

Sociology (4)

Spanish (1)

Western Nebraska Community College (23):

Accounting (7)

Agriculture (2)

Auto Body Tech (21)

Automotive Tech (4)

Biological Sciences (19)

Business Admin (3)

Business Technology (1)

Criminal Justice (6)

Early Childhood Ed (2)

Economics (4) Education (7)

Emergency Medical Services (1)

English (108) History (14)

Health (12)

Human Services (4)

Information tech (3)

Mathematics (42)

Nursing Assistant (17)

Physical Education (1)

Political Science (1)

Personal Development (6)

Psychology (19)

Sociology (2)

Spanish (2)

Speech (1)

Theatre (1)

Welding (5)